ISSN: 2637-7721



Journal of Plant Biology and Crop Research

Open Access | Mini Review

Nematicidal Potential of Biogenic Volatile Organic Compounds (BVOCs)

Jeevan H¹*; MN Rudra Gouda²; Shashank HG³; PN Vinodh Kumar⁴; Mallikarjuna KN⁵ ¹Division of Nematology, Indian Agricultural Research Institute, New Delhi- 110012, India. ²Division of Entomology, Indian Agricultural Research Institute, New Delhi- 110012, India. ³Division of Plant Genetic Resources, Indian Agricultural Research Institute, New Delhi- 110012, India. ⁴Division of Genetics and plant breeding, Indian Agricultural Research Institute, New Delhi- 110012, India. ⁵Division of Vegetable science, ICAR-Indian Agricultural Research Institute, New Delhi 110012, India.

*Corresponding Author(s): Jeevan H

Division of Nematology, Indian Agricultural Research Institute, New Delhi- 110012, India. Email: jeevanhalappa2@gmail.com

Received: Aug 11, 2023 Accepted: Aug 30, 2023 Published Online: Sep 06, 2023 Journal: Journal of Plant Biology and Crop Research Publisher: MedDocs Publishers LLC Online edition: http://meddocsonline.org/ Copyright: © Jeevan H (2023). This Article is distributed under the terms of Creative Commons Attribution 4.0 International License

Keywords: Plant-parasitic nematodes; Biogenic VOCs; Solid-phase microextraction; Chromatography.

Abstract

Plant-Parasitic Nematodes (PPNs) cost global agriculture US \$173 billion in economic losses in (Elling, 2013). According to Kumar et al. (2020), they are said to result in yearly agricultural losses of 21.3% in India, or Rs. 102,039.79 million (1.58 billion USD). Biogenic VOCs have been known to exhibit nematicidal effects. Pseudomonas putida-produced VOCs such as 2-octanone, 2-undecanone, dimethyl disulfide, and 2-nonanone have demonstrated contact nematicidal activity. The majority of biogenic VOCs induce oxidative stress in nematode cells, which leads to aberrant nematode function [1]. According to Cheng et al. (2017) [2], VOCs such 2-nonanone and 2-decanone impair the integrity of the gut and pharynx of *M. incognita*, causing mortality rates of 87.6% and 82.6% in vitro and greenhouse, respectively. According to Silva et al. (2019) [3], gall reduction through soil bio-fumigation with Cymbopogon nardus and Dysphania ambrosioides was 19% and 37%, respectively. Solid-phase microextraction is used to sample VOCs, and chromatography is used to detect them based on the partition coefficient. As a result, a potential approach for managing PPN that might be investigated is the use of biogenic VOCs to create analogues for nematicidal effects in soil.

Background: Plant-parasitic nematodes are notorious agricultural pests that cause substantial economic losses by attacking crops and disrupting root systems. Conventional nematode control methods often rely on chemical pesticides, which have raised concerns about environmental safety and the development of resistance. In recent years, there has been growing interest in exploring alternative strategies for nematode management that are effective, environmentally friendly, and sustainable. Biogenic Volatile Organic Compounds (BVOCs), emitted by various plant and microbial sources, have emerged as promising candidates for controlling plant-parasitic nematodes due to their diverse chemical compositions and potential for affecting nematode behaviour and physiology.



Cite this article: Jeevan H, Rudra Gouda MN, Shashank HG, Vinodh Kumar PN, Mallikarjuna KN. Nematicidal Potential of Biogenic Volatile Organic Compounds (BVOCs). J Plant Biol Crop Res. 2023; 6(2): 1085.

Introduction

One of the most intricate and numerous organisms in the universe are nematodes, which are small worms. When it comes to nematodes that live in soil, some play important ecological roles in the soil food web by controlling carbon and recycling nutrients (such nitrogen, which increases the availability of the nutrient to plants), while others are viewed as phytosanitary risks. Plant-Parasitic Nematodes (PPNs) are nematode species that harm cultivated plant species, and they are challenging to control. They parasitize numerous crops all throughout the world, resulting in significant yearly economic losses. Some of the most economically detrimental PPNs on horticultural and field crops are the Root-Knot Nematodes (RKNs), Meloidogyne spp., which can damage practically all cultivated plant species. Meloidogyne incognita, one of the most prevalent RKNs in the world, may infect a wide range of plant species. The successful establishment and spread of PPN depend on its rapid reproductive rate and polyphagous lifestyle. It is challenging to locate nematodes for treatment because of their non-uniform, patchy horizontal and vertical distributions, which depend on the depth of the plant's root system and the availability of moisture. Meloidogyne spp., Globodera spp., Heterodera spp., Pratylenchus spp., the burrowing nematode (R. similis), and the stem and bulb nematode (D. dipsaci) are typically the nematodes that cause the most damage to agricultural crops. Unquestionably, B. xylophilus is the most harmful organism in forestry systems.

Nematicides made by chemicals have a significant role in control measures. They do, however, also come with some serious drawbacks, including as harm to the environment and human health. The use of many synthetic pesticides has been restricted due to growing public concern over the toxicity of chemical pesticides and ecological protection. Our scientist has recently developed an interest in working on environmentally friendly management solutions to control PPNs below the economic threshold level. According to Campos *et al.* (2010), Volatile Organic Compounds (VOCs), which are found in microbes and plants, have the potential to be used in the creation of commercial nematicides. According to Xu *et al.* (2015), VOCs include a wide variety of alcohols, aldehydes, ketones, esters, ethers, phenols, alkenes, alkynes, and alkyl compounds. Biogenic VOCs (BVOCs) are the aggregate term for the VOCs that are released into the environment by plants and microorganisms. Here, we've highlighted the value of BVOCs as a tool for managing PPNs in agroecosystems and achieving crop cultivation sustainability to secure future generations' access to food.

The main body of the review

Biogenic volatile organic compounds (BVOCs)

Low boiling point substances known as "biogenic volatile organic compounds" (BVOCs) are frequently produced by secondary metabolic pathways in plants. According to Loreto and Schnitzler (2010), BVOCs can be released into the atmosphere by several vascular plants. One of the main sources of BVOC emissions, the forest accounts for around 70% of all vegetationrelated BVOC emissions (Guenther et al., 2012). According to Loreto and Schnitzler (2010), the MEP pathway in plants is where isoprene and monoterpenes are synthesised, and both play a significant role in the overall biogenic VOC emission globally. BVOCs typically develop constitutively or as a result of stress induction. These elements can increase a plant's ability to withstand biotic and abiotic stressors such high temperatures, oxidative stress, and pest infestations (e.g., competing plants and microorganisms) (Loreto and Schnitzler 2010; Filella et al. 2013). The following table shows different BVOCs from bacteria, fungi, and plant species.

Nematicidal Effects of BVOCs

Microorganisms	VOCs	Nematodes	Reference	
Pseudomonas putida 1A00316	Dimethyl disulfide, 2-nonanone 2-octanone (Z)-hexen-1-ol acetate 2-undecanone		[1]	
Pseudomonas koreensis T3GI1	3-methoxy-2,5-dimethyl pyrazine 1-undecene Dimethyl disulfide	Meloidogyne incognita	[2]	
Pseudomonas soli T13GI4	1-undecene Dimethyl disulfide		[2]	
Paenibacillus polymyxa KM2501-1	furfural acetone 2-decanol 2-undecanone 2-undecano 2-decanone	Meloidogyne incognita	[2]	
Pseudomonas koreensis T3GI1	3-methoxy-2,5-dimethyl pyrazine, 1-undecene, dimethyl disulfide		[4]	
Variovorax paradoxus T1GI1	dimethyl disulfide	Meloidogyne javanica	[4]	
Comamonas sediminis T13GI2	1-undecene, dimethyl disulfide		[4]	

Table 1: The nematicidal potential of different biogenic volatile organic compounds (BVOCs) produced by various bacteria and fungi.

Pseudomonas monteilii T8GH4	1-undecene, dimethyl disulfide, 2-undecanone		[4]
Pseudomonas soli T13GI4	1-undecene, dimethyl disulfide	_	[4]
Daldinia concentrica	3-methyl-1-butanol 2-methyl-1-butanol 4-heptanone Isoamyl acetate		[5]
Metarhizium brunneum	1-octen-3-ol 3-octanone	Meloidogyne hapla	[6]
Pseudoalteromons marina H-42	Dimethyl disulphide, Dimethyl trisulphide		Yu et al., (2015)
Vibrio atlanticus	dimethyl disulphid, dimethyl trisulphide, benzaldehyde, tert-butylamine	Bursaphelenchus xylophilus	
Annulohypoxylon sp. FPYF3050	1,8-cineole		[7]
Trichoderma sp. YMF 1.00416	derma sp. YMF 1.00416 6-pentyl-2H-pyran-2-one		[8]

Table 2: The nematicidal potential of different biogenic volatile organic compounds (BVOCs) produced by various plant species.

Nematode	Plant Sources	Family	VOCs	References
M. incognita	Agastache rugosa	Lamiaceae	Methyleugenol, estragole, eugenol	[7]
	Rosmarinus officinalis		1,8-cineole, camphor, -pinene	[10]
	Thymus satureioides		Borneol, thymol	[10]
	Mentha spicata		Carvone	[11]
	Mentha pulegium		Menthofuran, Pulegone, Trans-anethole, Carvacrol	[11]
	Origanum vulgare		Carvacrol, Thymol, Terpinen-4-ol	[12]
M. javanica	Origanum dictamnus		Tarvacrol, Thymol, Terpinen-4-ol	[12]
Busaphelenchus xylophilus	Origanum vulgare	Lamiaceae	carvacrol, -terpinene, p-cymene	[3]
M. incognita	Helianthus annuus	Asteraceae	2,3-butanediol, sabinene, eucalyptol, limonene,	[3]
M. incognita M. javanica	Tagetes minuta	Asteraceae	dihydrotagetone, (Z)-ocimene, (E)-ocimenone	[12]
M. incognita	Eucalyptus meliodora	Myrtaceae	Trans-anethole, benzaldehyde	[13]
M. incognita	Syzygium aromaticum	Myrtaceae	eugenol	[14]
M. incognita	Brassica juncea	Brassicaceae	isothiocyanate	[15]
M. incognita	Cymbopogon nardus	Poaceae	Citronellal	[16]
B. xylophilus	Cymbopogon citratus	Poaceae	Geranial, Neral, -Myrcene	[17]

Mode of actions of BVOCs on PPN

Fumigant Action

Fumigants are volatile compounds that, upon application to the soil, transition into a gaseous phase. These vapours diffuse through the soil's pore space, spreading evenly. Certain compounds known as biogenic volatile organic compounds (BVOCs) have the ability to enter the nematode's body through natural openings like the excretory pore, anus, and mouth, as well as permeate through the nematode's cuticle. For the normal growth and development of nematodes, a series of enzymatic reactions are essential for proper cellular-level metabolic functions. Enzymes possess nucleophilic sites that readily share lone pairs of electrons, while BVOCs exhibit electrophilic sites with a high affinity for accepting electrons. Consequently, when enzymes and BVOCs come into contact, complex formations occur as the enzymes and BVOCs interact. This interaction leads to the inactivation of enzymes by BVOCs, thereby affecting biochemical pathways and protein synthesis in nematodes. As a result of enzyme inactivation, affected nematodes experience a disruption in their respiratory system, leading to hyperactivity, paralysis, and ultimately death. The detrimental effects of BVOCs on nematodes are manifested through the interruption of crucial biological processes, ultimately compromising their overall survival and well-being (Cheng et al., 2017) [2].

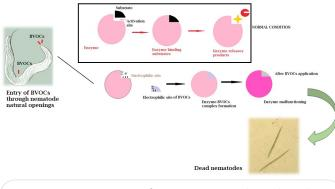


Figure 1: Fumigant action of BVOCs on nematodes in the soil.

Oxidative stress: Reactive Oxygen Species (ROS) are produced inside the worm's body during biochemical processes under normal circumstances without the presence of BVOCs. The right concentration of ROS is controlled by a variety of enzymes, including the primary endogenous enzymatic defense mechanisms of all aerobic Cells Are Catalase (CAT), Glutathione Reductase (GR), Glutathione Peroxidase (GPx), Superoxide Dismutase (SOD), and GPx. By superoxide radicals and hydrogen peroxide and converting them to less reactive species, they provide protection (Figure 2A). When the nematode is exposed to BVOCs, the electrophilic sites of the BVOCs bind to the nucleophilic sites of the enzymes, forming a complex with the enzymes. Endogenous enzymes were unable to scavenge radicals into less reactive species as a result of enzyme inactivation (Deng et al., 2022) [18]. Hence, the concentration of ROS inside the nematode gradually raises (referred to as oxidative stress), ultimately causing cell damage, shortened lifespan, and death of the nematode (Figure 2B).

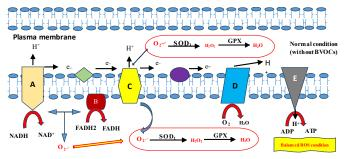


Figure 2A: Balanced ROS condition in the nematode's plasma membrane in the absence of BVOCs.

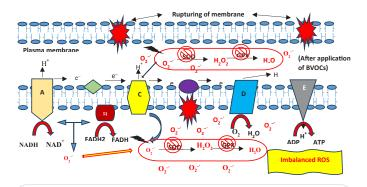


Figure 2B: Rupturing of the membrane due to excess ROS production after exposure of nematode to BVOCs.

Bio-fumigation

Volatile organic compounds having biocidal characteristics are produced as a result of the biological degradation of plant or animal tissues or byproducts. Brassicaceae plants are often used because they contain a lot of glucosinolates. Glucosinolates are converted during decomposition into volatile isothiocyanates, which are poisonous to soil organisms. more environmentally friendly and less hazardous than synthetic fumigants. Alternatively, sorghum can be employed, which results in the production of hydrogen cyanide with a similar outcome.

Mechanism of synthesis of biocidal isothiocyanates (ITCs)

On noxious soilborne pathogens, the Brassicaceae plant family is specifically responsible for the release of biocidal Isothiocyanates (ITCs) through the hydrolysis of glucosinolates (GSLs, thioglucosides) found in crop residues, which is catalysed by the isoenzyme myrosinase (MYR, thioglucoside glucohydrolase). The tissues of the plant sequester the hydrolysing enzyme MYR (stored in the cell wall or cytoplasm) and the secondary metabolite GSL (located in the cell vacuole). Sulfur-containing GSLs typically have low biological activity when present in their natural state, but when plant tissue is ruptured or lysed, GSL and MYR combine to form a number of biologically active volatile compounds, including ITCs (in high concentration), nitriles, epithionitriles, and thiocyanates (in low concentration) (Dutta *et al.*, 2019) (Figure 1) [19].

Mode of action of Isothiocyanate (ITCs) The active sites of ITC or other volatiles react with the biological nucleophiles of the target nematodes, notably the thiol and amine groups of several enzymes, and become permanently alkylated. ITC could open a channel for DNA oxidative damage. According to in vitro studies, exposure to ITCs produced by brassica plants significantly decreases nematode motility, possibly as a result of the nematodes' reduced ability to find hosts. One study found that the exudates of brassica species may diminish the size of the dorsal pharyngeal gland nucleus in the potato cyst nematode (*Globodera rostochiensis*), potentially reducing the nematode parasitism of potatoes (Dutta *et al.*, 2019) [19].

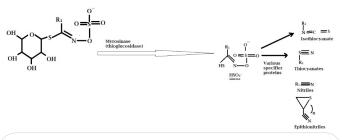


Figure 3: The biological breakdown of glucosinolates (Modified Dutta *et al.,* 2019) [19].

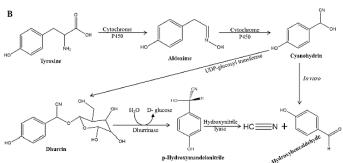


Figure 4: Dhurrin biosynthesis in sorghum and HCN production (Courtesy- Dutta *et al.*,2019) [19].

Non-brassica bio-fumigation

Tyrosine (L-amino acid), a precursor for the dhurrin biosynthesis in sorghum, is hydroxylated and transformed into aldoxime and cyanohydrin (nitrile) by the catalytic actions of cytochrome P450 enzymes. UDP-glucosyl transferase catalyzes the glycosylation of hydroxy nitriles to the cyanogenic glycoside, dhurrin. HCN is produced as a result of dhurrin's hydrolysis. (Dutta *et al.*,2019) (Figure 2) [19].

Photo-activation of α -terthienyl in *Tagetes spp*.

The roots of marigolds (Tagetes spp., Asteraceae or Compositae family) contain large amounts of alpha-terthienyl (thiophene - polyacetylenic sulphur compound). Reactive oxygen species, which are known to be phytotoxic against insects and nematodes both *in vitro* and *in vivo*, are formed when the chemical alpha-terthienyl is photoactivated with near ultraviolet light (325-400 nm) (Figure 3). In contrast, irradiation of alpha-terthienyl, which is necessary for nematicidal activity, may not occur in the rhizosphere in the absence of light. The growth of *Tagetes spp.* exclusively affects endoparasitic nematodes, thus it was thought that the alpha-terthienyl is triggered within the live root system by means other than light (Dutta *et al.*,2019) [19].




Figure 5: Photo-activation of α -terthienyl in Tagetes spp. And releases ROS molecules (Courtesy- Dutta *et al.*,2019) [19].

Analytical determination of VOCs

a. Sampling of VOCs

Solid phase microextraction

Principle: Using the SPME method, which is based on the partition mechanism theory, the analyte equilibrium is created between the sample matrix and the polymeric phase on the fibre.

The amount of analyte extracted by the coated surface is determined by the Nernst distribution law. The amount of analyte absorbed by the coating at equilibrium is directly proportional to the concentration of the analyte in the sample.

The two processes in the sample preparation process used by SPME are sample extraction and sample desorption. During the extraction stage, the analyte is adsorbed onto a coated silica fiber's surface. The fibre is retracted into the needle once balance has been attained, and the needle is released from the septum. Once the needle is inserted into the device's injection port, the target analytes are desorbed to the analytical instrument during the desorption process.

b. Desorption of the sample into a gas chromatogram

In analytical chemistry, Gas Chromatography (GC) is a popular method of chromatography used to separate and analyse substances that can be vaporised without decomposing.

Chromatogram

The chromatograph's output in graphic form. Different peaks or patterns on the chromatogram represent the various components of the separated mixture in the case of ideal separation.

Future prospects of biogenic VOCs

Proper identification of biogenic plants that emit VOCs, mass production of VOCs-producing microbes and its commercial formulation making are the basis idea for future success as a management strategy to control the plant parasitic nematode. Efficient extraction techniques of VOCs are yet to be identified and a better understanding of the mode of action of VOCs on plant parasitic nematodes is necessary. Identifying nematodespecific VOCs is the future challenge and further residual toxicity of VOCs in the soil is mandatory to know the negative impacts on natural enemies and beneficial microorganisms. Above mentioned aspects are mainly focused to achieve the betterment of agriculture and sustainability in the agro-ecosystem.

Conclusion

VOCs offer a promising avenue for the development of environmentally friendly and sustainable approaches for controlling plant parasitic nematodes. The negative impact of biogenic VOCs on humans and animals is comparatively less when compared to the chemical nematicide alone. Therefore, biogenic VOCs could be the future eco-friendly managemental strategy to manage plant parasitic nematodes below the economic threshold level of damage.

References

- Zhai Y, Shao Z, Cai M, Zheng L, Li G, et al. Multiple modes of nematode control by volatiles of Pseudomonas putida 1A00316 from Antarctic soil against Meloidogyne incognita. Frontiers in microbiology. 2018; 9: 253.
- Cheng W, Yang J, Nie Q, Huang D, Yu C, et al. Volatile organic compounds from Paenibacillus polymyxa KM2501-1 control Meloidogyne incognita by multiple strategies. Scientific reports. 2017; 7: 16213.
- Silva JC, Campos VP, Barros AF, Pedroso MP, Terra WC, et al. Plant volatiles reduce the viability of the root-knot nematode Meloidogyne incognita either directly or when retained in water. Plant disease. 2019; 102: 2170-2179.
- Wolfgang A, Taffner J, Guimarães RA, Coyne D, Berg G. Novel strategies for soil-borne diseases: Exploiting the microbiome and volatile-based mechanisms toward controlling Meloidogyne-based disease complexes. Frontiers in microbiology. 2019; 10: 1296.
- Liarzi O, Bucki P, Braun Miyara S, Ezra D. Bioactive volatiles from an endophytic Daldinia cf. concentrica isolate affect the viability of the plant parasitic nematode Meloidogyne javanica. PloS one. 2016; 11: e0168437.
- Khoja S, Eltayef KM, Baxter I, Myrta A, Bull JC, et al. Volatiles of the entomopathogenic fungus, Metarhizium brunneum, attract and kill plant parasitic nematodes. Biological Control. 2021; 152: 104472.
- Li H, Dou G, Gao M, Ren F, Li R, et al. Annulohypoxylon sp. FPYF3050 produces volatile organic compounds against the pine wood nematode, Bursaphelenchus xylophilus. Nematology. 2020; 22: 245-255.
- Yang Z, Yu Z, Lei L, Xia Z, Shao L, Zhang K, et al. Nematicidal effect of volatiles produced by Trichoderma sp. Journal of Asia-Pacific Entomology. 2012; 15: 647-650.

9. Avato P, Laquale S, Argentieri MP, Lamiri A, Radicci V, et al. Ne-

maticidal activity of essential oils from aromatic plants of Morocco. Journal of pest science. 2017; 90: 711-722.

- 10. Caboni P, Saba M, Tocco G, Casu L, Murgia A, et al. Nematicidal activity of mint aqueous extracts against the root-knot nematode Meloidogyne incognita. Journal of agricultural and food chemistry. 2013; 61: 9784-9788.
- Ntalli NG, Ferrari F, Giannakou I, Menkissoglu-Spiroudi U. Phytochemistry and nematicidal activity of the essential oils from 8 Greek Lamiaceae aromatic plants and 13 terpene components. Journal of agricultural and food chemistry. 2010; 58: 7856-7863.
- 12. Massuh Y, Cruz-Estrada A, González-Coloma A, Ojeda MS, Zygadlo JA, et al. Nematicidal activity of the essential oil of three varieties of Tagetes minuta from Argentina. Natural Product Communications. 2017; 12: 1934578X1701200515.
- Ntalli NG, Ferrari F, Giannakou I, Menkissoglu-Spiroudi U. Synergistic and antagonistic interactions of terpenes against Meloidogyne incognita and the nematicidal activity of essential oils from seven plants indigenous to Greece. Pest management science. 2011; 67: 341-351.
- 14. D'Addabbo T, Argentieri MP, Laquale S, Candido V, Avato P. Relationship between chemical composition and nematicidal activity of different essential oils. Plants. 2020; 9: 1546.

- Barros AF, Campos VP, da Silva JCP, Pedroso MP, Medeiros FHV, et al. Nematicidal activity of volatile organic compounds emitted by Brassica juncea, Azadirachta indica, Canavalia ensiformis, Mucuna pruriens, and Cajanus cajan against Meloidogyne incognita. Applied Soil Ecology. 2014; 80: 34-43.
- Silva M, Campos VP, Barros AF, da Silva JCP, Pedroso MP, et al. Medicinal plant volatiles applied against the root-knot nematode Meloidogyne incognita. Crop Protection. 2020; 130: 105057.
- 17. Barbosa P, Lima AS, Vieira P, Dias LS, Tinoco MT, et al. Nematicidal activity of essential oils and volatiles derived from Portuguese aromatic flora against the pinewood nematode, Bursaphelenchus xylophilus. Journal of Nematology. 2010; 42: 8.
- 18. Deng X, Wang X, Li G. Nematicidal effects of volatile organic compounds from microorganisms and plants on Plant-parasitic nematodes. Microorganisms. 2022; 10: 1201.
- 19. Dutta TK, Khan MR, Phani V. Plant-parasitic nematode management via biofumigation using brassica and non-brassica plants: Current status and future prospects. Current plant biology. 2019; 17: 17-32.